

# Sightseeing Spots



## Ryugenji Mabu Mine Shaft

century. Chisel marks remain visible on the walls of the lengthy section that is open to the public.

- International Guests Entrance Fee: Adults ¥200, Children¥100 • Hours: 9:00am - 5:00pm (\*Closes 4pm in winter
- Closed: New Year period
- Tel 0854-89-0117



#### **Former Kawashima Residence**


The Kawashima family, who had become head of Iwami Ginzan Silver Mine officials, built this house in the beginning a purveyor to municipal officials and the Magistrate's office Here, administrative affairs of the Tokugawa Shogunate-controlled residence

- International Guest Entrance Fee: Adults ¥100, Children: Free
- Hours: 9:30am 4:30pm
- Closed:Tuesdays.New Year holidays
- Tel 0854-89-0932

#### Iwami Ginzan World Heritage Center Gohyaku Rakan (Rakanji Temple)

This mabu (mining tunnel) was developed in the 17th This facility's comprehensive displays offer an enriching This site, which features some picturesque stonemasonry, orientation to the history of Iwami Ginzan and its impact on was built over a period of 25 years around the mid-18th world history. Through comprehensive displays of century to commemorate people who died in the silver mine excavated items, replica models and multimedia, visitors and to honor the sprits of ancestors gain a greater appreciation and enhanced understanding of 
• International Guest Entrance Fee: Adults ¥400, Children¥200 the true value of this World Heritage Site.

- International Guest Entrance Fee: Adults ¥200, Children ¥100 • Hours:8:30am-5:30pm
- Paid Exhibition Room:9:00am-5:00pm(Last admissions is at 4:30pm. %Mar-Nov: 5:00pm) %MAR to NOV. 30mins longer · Closed: Last Tuesday of the month, and New Year holidays
- Tel 0854-89-0183



### House of the Kumagai Family

The Kumagai house provided financial services, served as

of the 1800s. The well preserved floor plan and room and flourished as one of the most powerful merchants in Iwami Ginzan were conducted. Picture scrolls, historic arrangement exhibit the unique characteristics of a samurai town in the 19th century. The current building was rebuilt documents, silver ingots and tools used in the silver refinery after the Great Fire of 1800. In recent years, major efforts process as well as many other mining artifacts from the museum's were made in order to restore the buildings to its former collection are on display here.

- must-see
- Hours: 9:30am 5:00pm
  - Closed: Tuesdays, New Year holidays
  - Tel 0854-89-9003

# (Former Magistrate's office)

**Discounted Admission Fee for International Visitors.** Please present valid Passport/Residence Card upon entry at ticket

• Hours: 9:00 am - 5:00 pm

Tel 0854-89-0005

Open year-round

office for discount.

- glory. It features a hidden underground cellar and is a International Guest Entrance Fee: Adult ¥450, Children: ¥200 • Hour: 9:30am - 5:00pm
- International Guest Entrance Fee: Adults: ¥320, Children: Free
   Closed:Tuesdays,Wednesdays,New year holidays Tel 0854-89-0846

## Iwami Ginzan Guide Service Organization

The guides offer helpful insight into the universal value of Iwami Ginzan and why it is a UNESCO World Heritage Site with a wealth knowledge of history and culture

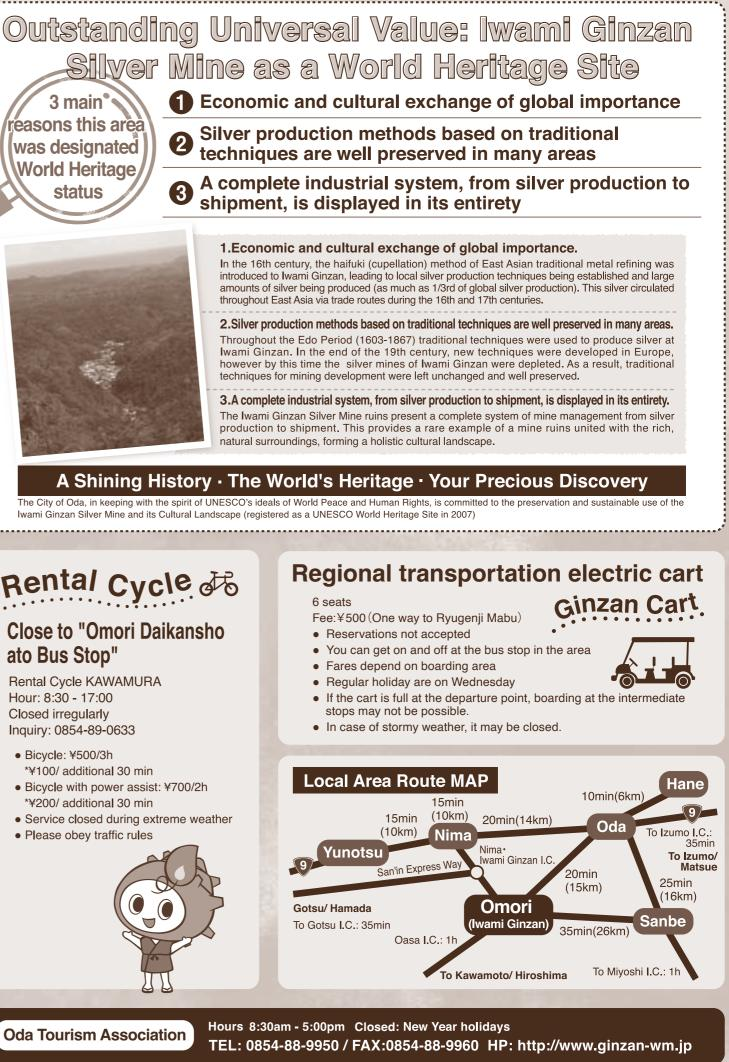
### Ryugenji Mabu "1 coin Tour" Japanese Language Only.

- 10:30- /13:00- (Winter: 10:30- only)
- Fee: Adults ¥500, Children: Free
- Max Group size: 15 guests
- Location: In front of Iwami Ginzan Guide Org. Office
- \*entrance fee for Ryugenji Mabu not included\* •TEL 0854-89-0120

★Book in advance for English guide.



3 main réasons this area was designated World Heritage status





Iwami Ginzan Silver Mine and its Cultural Landscape (registered as a UNESCO World Heritage Site in 2007)

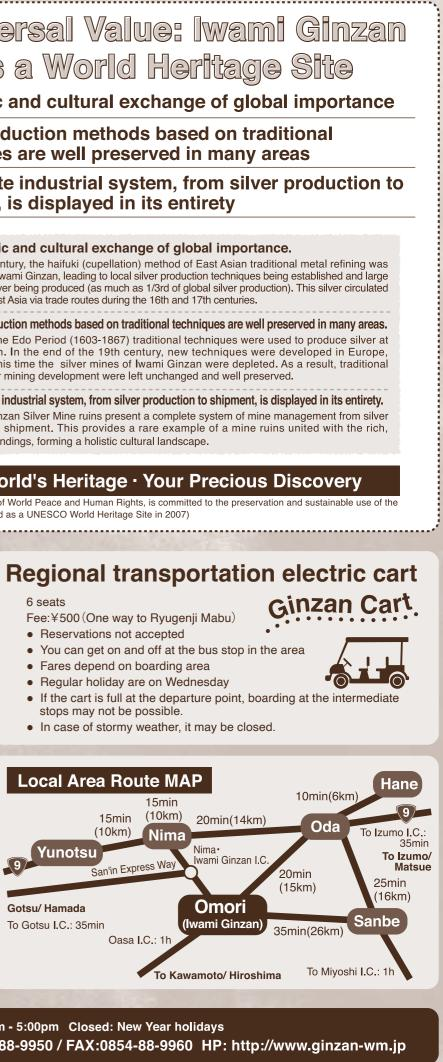
# Rental Cycle 20

## Close to "Omori Daikansho ato Bus Stop"

Rental Cycle KAWAMURA Hour: 8:30 - 17:00 Closed irregularly Inquiry: 0854-89-0633

- Bicvcle: ¥500/3h
- \*¥100/ additional 30 min
- Bicycle with power assist: ¥700/2h \*¥200/ additional 30 min
- · Service closed during extreme weather
- · Please obey traffic rules





## Park & Ride



In order to provide safety, security and convenience to all visitors, a park and ride system is in effect. Due to narrow roads and limited parking in the general area we kindly request visitors park their cars in the ample parking available at the World Heritage Center and proceed to the Omori town site on the frequent shuttle buses provided, or alternatively, a leisurely stroll along the forest path.

**Oda Tourism Association**